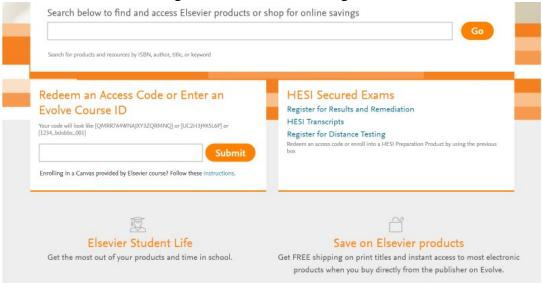
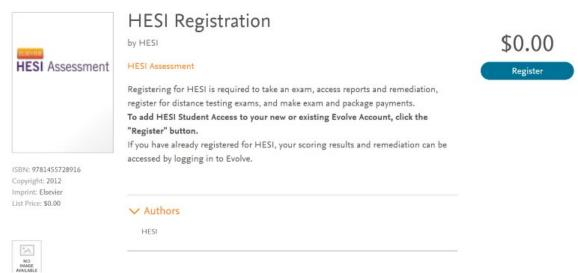
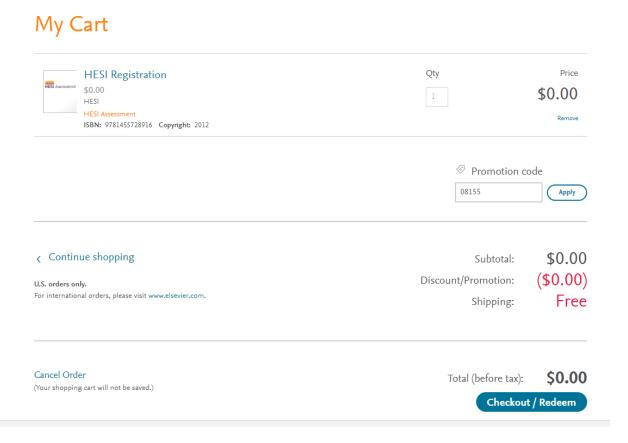
- 1. Go to <a href="https://www.liberty.edu/nursing/bachelors/bsn/program-admission-assessment-test/">https://www.liberty.edu/nursing/bachelors/bsn/program-admission-assessment-test/</a>
  Then, scroll down to click on the link to "Purchase the HESI A2 test".
- 2. Click "I'm a student"
- 3. Next scroll down and Click "Register for Distance Testing"



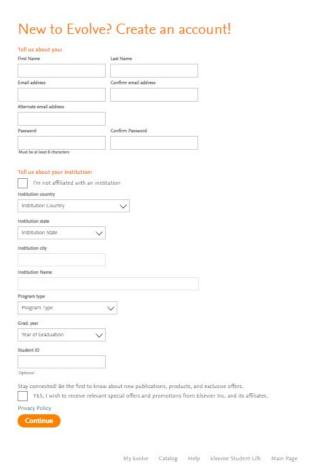
4. Next Click "Register"



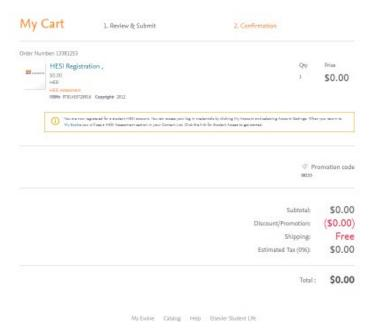
5. Scroll down then click "Checkout/Redeem".



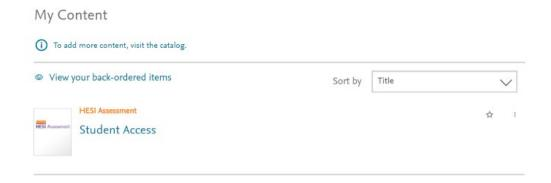
6. Here's the tricky part that seems to confuse a lot of people. If you don't already have an account when you click "Check/Redeem" and it will bring you to this page and you will have to make an account.



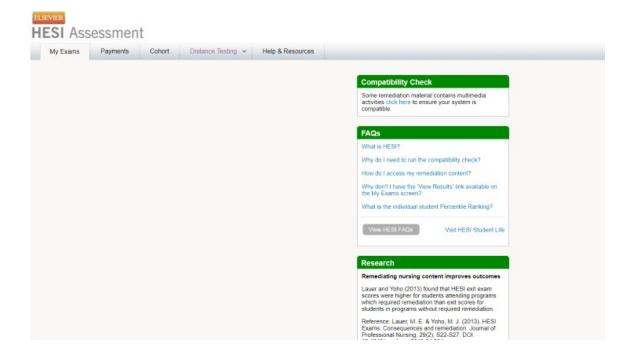
7. When you are finished click "Continue". When you click "Continue" you will be rerouted to the page that says "Checkout/Redeem". Make sure you click "Checkout/Redeem" twice. You will then be rerouted to this page.



8. Since you have already Checked out, you will then need to Click "My Evolve" located in the top right-hand corner of the page. You will be rerouted to this page.

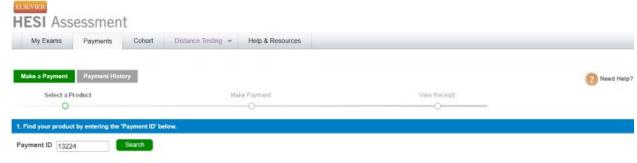


9. Then, Click "Student Access" and accept the terms and conditions by scrolling down the entirety of the terms and conditions, and click "I Agree". NOTE: You will only be able to click "I Agree" if you scroll all the way down. You will be rerouted to this page.

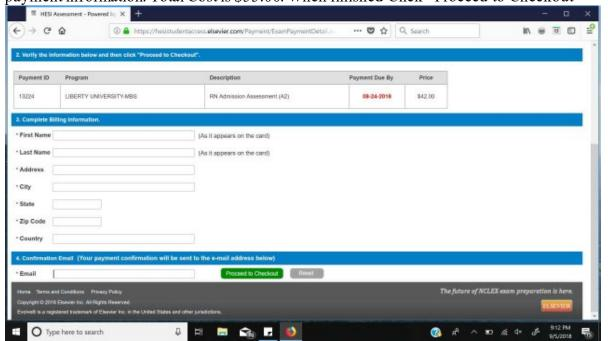


10. When here click "Payments" and enter the "payment ID: **27975**" This is for taking the HESI A2 test for the first time ever.

Enter the "payment ID: **27974**" IF you need to take the HESI A2 test a second time ever.

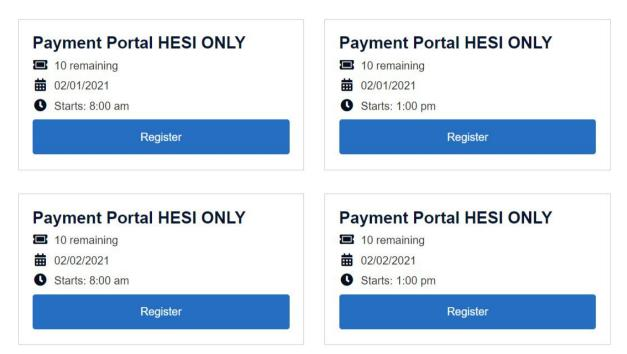


11. You will then be rerouted to this page. Where you will have to enter in your personal and payment information. Total Cost is \$55.00. When finished Click "Proceed to Checkout"

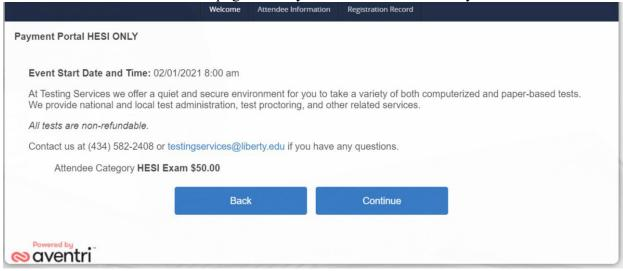


12. Next, go back to <a href="https://www.liberty.edu/academics/nursing/index.cfm?pid=10334">https://www.liberty.edu/academics/nursing/index.cfm?pid=10334</a> and click "Register to take HESI A2 at Liberty University's Testing Services"

13. Next Pick a date between August 26th through September 11, 2024. The only times available to take the HESI A2 test are at 9:00 AM or 1 PM. depending on the day. Students requiring ODAS stipulations must take a 9:00 AM test.



14. You will then be rerouted to this page where you will have to confirm your reservation.



15. Next put in your information when rerouted to this page.

Email Address*		
Verify Email Address*		
First Name*		
Middle Name		
Last Name*		
Mobile Phone*		
malfunctions, test loading slowly, outsic benefit of our students, there may be so	inform the Testing staff of any problems that may be noises, or other disruptions. While we strive to be ome abnormalities in our testing environment that rore/during your exams of these potential distractionally understand our testing procedures.	e a quiet testing environment for the might distract some students more so

16. Pay the cost which will be \$50.00. After your payment is secure you will receive a confirmation e-mail.

## Congratulations You're Finished!